Front Cover (Page 1)

Book Guidelines:


and fonts embedded.


at final trim size of a single page (5.5×8.5) .


1) Build pages in Adobe InDesign or Quark Xpress


- 2) All pages with bleed as necessary. Use 0.125 inch bleed. 3) The dash border represents the trim and
- everything beyond this line will NOT print. 4) DO NOT BUILD JOB WITH PAGES AS SPREADS.
- NO READER OR PRINTER SPREADS. 5) Number of pages in files must match number of pages in the book. Include blank pages if necessary.
- 6) Pages must be in sequential order, for example,
- pages 1 through 8 for an 8-page book (as this template). 7) Supply single page high-res PDFs with bleed

Inside Front Cover (Page 2)









Inside Back Cover (Page 7)

Outside Back Cover (Page 8)